

Slater Investments

Fund Objective

The investment objective of the Slater Growth Fund is to achieve long-term capital growth by investing in attractively priced companies that exhibit superior, sustainable growth potential.

The Fund

Manager Name: Mark Slater

Launch Date: 30/03/2005

Launch Offer Price: 100.00p

Fund Size: £803.71m

IA Sector UK All Companies

Price Information

Single Price: 589.93p

Unit Type Accumulation

Pricing: Daily

Charges

Initial Charge: None

OCF (includes AMC): 1.54%

AMC: 1.50%

OCF = Ongoing Charges // AMC = Annual Management Charge. Visit our <u>website</u> for a detailed explanation.

Dealing

Frequency: Daily

Minimum Investment: £3,000

Subsequent Minimum: £1,000

Identifiers

ISIN: GB00B0706C66

SEDOL: B0706C6



Signatory of:



Slater Growth Fund - A Accumulation

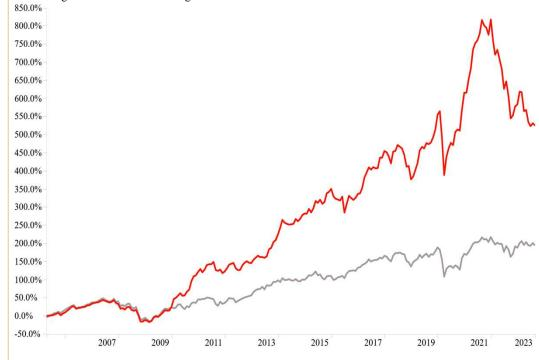
Fund Fact Sheet 31 August 2023



Fund Performance

Mark Slater, CIO

Performance of the Fund and the IA sector on a mid price with all net income reinvested from 30 March 2005 to 31 August 2023. Source: Morningstar.



-Slater Growth A Acc

-IA UK All Companies

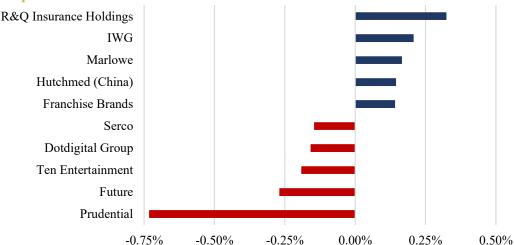
Cumulative Performance

Cumulative performance of the Fund and the IA sector on a mid price with all net income reinvested to 31 August 2023. Source: Slater Investments Ltd. and Morningstar.

Period	1m	YTD*	1y	3y	5y	SI**
Fund	-1.00%	-8.54%	-11.47%	+2.86%	+11.29%	+525.18%
IA Sector	-2.20%	+2.08%	+3.89%	+22.85%	+8.48%	+194.36%

*YTD = Year To Date **SI = Since Inception

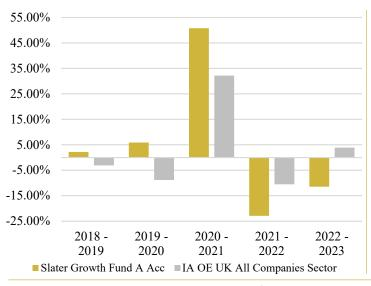
Top 5 Contributors and Detractors



Contribution for the period 1 August 2023 to 31 August 2023 on a bid to bid basis using the 16:30 closing prices of stocks. The Fund is priced on a mid to mid basis at midday. Therefore, the graph above is only illustrative of where the contribution has come from and should not be regarded as absolute. Source: Slater Investments Ltd.

Discrete Year Performance

Percentages are calculated using the mid price for the year August to August with net income reinvested. Source: Slater Investments Ltd. and Morningstar



Period	Slater Growth Fund A Accumulation	IA OE UK All Companies
31/08/2022 - 31/08/2023	-11.47%	+3.89%
31/08/2021 - 31/08/2022	-22.92%	-10.51%
31/08/2020 - 31/08/2021	+50.75%	+32.15%
31/08/2019 - 31/08/2020	+5.90%	-8.84%
31/08/2018 – 31/08/2019	+2.17%	-3.14%

Top 10 Holdings		Sectors			
Instrument	%	Sector	%	Sector	%
Serco	9.30%	Asset Management & Custody Banks	11.49%	6 Advertising	3.63%
Prudential	6.37%	Environmental & Facilities Services	9.30%	6 Leisure Facilities	3.48%
Tesco	4.30%	Research & Consulting Services	7.34%	6 Construction Materials	3.09%
CVS Group	4.10%	Life & Health Insurance	6.37%	6 Internet Services & Infrastructure	2.73%
JTC	3.69%	IT Consulting & Other Services	4.64%	6 Reinsurance	1.91%
Next 15 Group	3.63%	Publishing	4.56%	6 Life Sciences Tools & Services	1.84%
Future	3.48%	Food Retail	4 30%	6 Movies & Entertainment	1.83%
Foresight Group	3.27%				
Marlowe	3.00%	Pharmaceuticals	4.29%	6 Broadcasting	1.79%
Redcentric	2.39%	Health Care Facilities	4.10%	6 Other	16.96%

Contact Details

Slater Investments Limited	To deal in the Fund:	General Enquiries:
Nicholas House, 3 Laurence Pountney Hill	JTC Fund Services (UK) Ltd.	Lisa Letham
London, EC4R 0EU	+44 (0) 203 893 1001	+44 (0) 207 220 9365
www.slaterinvestments.com	Slater.dealing@jtcgroup.com	lisa@slaterinvestments.com

Risk Warning: Past performance is not necessarily a guide to the future. The value of investments and the income from them may go down as well as up. Investors may not receive back their original investment. The Fund has a concentrated portfolio which means greater exposure to a smaller number of securities than a more diversified portfolio. Charges are not made uniformly throughout the period of the investment. This Fund invests in smaller companies and carries a higher degree of risk than funds investing in larger companies. The shares of smaller companies may be less liquid and their performance more volatile over shorter time periods. The Fund can also invest in smaller companies listed on the Alternative Investment Market (AIM) which also carry the risks described above. The Fund may invest in derivatives and forward transactions for the reduction of risk or costs, or the generation of additional capital or income with an acceptably low level of risk which is unlikely to increase the risk profile of the Fund significantly. This

document is provided for information purposes only and should not be interpreted as investment advice. If you have any doubts as to the suitability of an investment, please consult your financial adviser.

Calculated using the 16:30 closing prices of stocks on a bid basis. Source: Slater Investments Ltd.

The latest Key Investor Information Document and Prospectus are available free of charge from Slater Investments Ltd and on their website. You are required to read the Key Investor Information Document before making an investment. Telephone calls may be recorded. Slater Investments Ltd, which is authorised and regulated by the Financial Conduct Authority, is the manager of the Slater Growth Fund. Slater Investments Ltd address is Nicholas House, 3 Laurence Pountney Hill, London, EC4R 0EU.

© All text and images. Slater Investments Ltd 2023.