

Slater Investments

Fund Objective

The investment objective of the Slater Growth Fund is to achieve long-term capital growth by investing in attractively priced companies that exhibit superior, sustainable growth potential.

The Fund

Manager Name:	Mark Slater
Launch Date:	31/12/2012
Fund Size:	£1,400.14m
IA Sector	UK All Companies

Price Information

Single Price:	902.60p
Unit Type	Accumulation
Pricing:	Daily
Charges	
Initial Charge:	None
OCF (includes AMC):	0.78%
AMC:	0.75%

OCF = Ongoing Charges // AMC = Annual Management Charge. Visit our <u>website</u> for a detailed explanation.

Dealing

Frequency:	Daily
Minimum Investment:	£5,000,000
Subsequent Minimum:	£1,000

Identifiers

ISIN:	GB00B7T0G90	
SEDOL:	B7T0G90	



Principles for

Responsible

nvestment

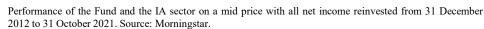
Slater Growth Fund – P Accumulation

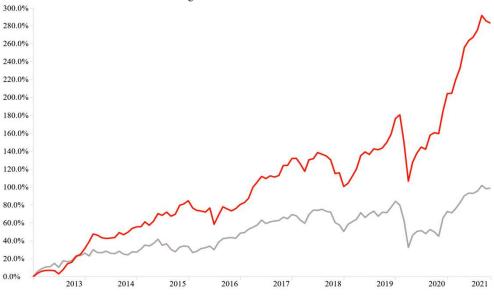
Fund Fact Sheet 31 October 2021

Fund Performance



Mark Slater, CIO





-Slater Growth P Acc

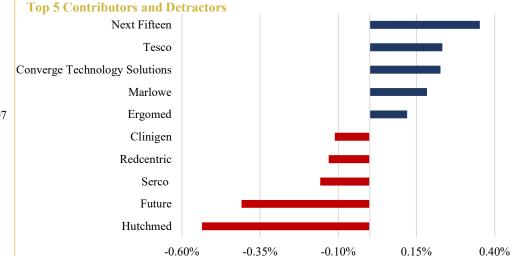
Cumulative Performance

Cumulative performance of the Fund and the IA sector on a mid price with all net income reinvested to 31 October 2021. Source: Slater Investments Ltd. and Morningstar.

Period	1m	YTD*	1y	3у	5у	SI**
Fund	-0.68%	+25.79%	+47.44%	+77.94%	+120.74%	+281.83%
IA Sector	+0.30%	+15.04%	+36.96%	+23.91%	+38.30%	+94.11%

*YTD = Year To Date **SI = Since Inception

-IA UK All Companies

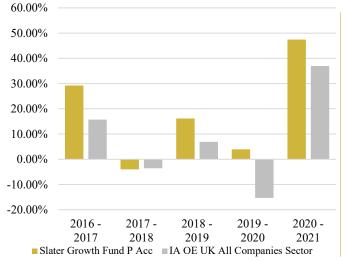


Contribution for the period 1 October 2021 to 31 October 2021 on a mid to mid basis using the 16:30 closing prices of stocks. The Fund is priced at midday. Therefore, the graph above is only illustrative of where the contribution has come from and should not be regarded as absolute. Source: Slater Investments Ltd.

Please read the risk warning overleaf. Past performance is not necessarily a guide to the future. The value of your investment can go down as well as up; you could receive back less than you have invested.

Discrete Year Performance

Percentages are calculated using the mid price for the year October to October with net income reinvested. Source: Slater Investments Ltd. and Morningstar



Period	Slater Growth Fund P Accumulation	IA OE UK All Companies
31/10/2020 - 31/10/2021	+47.44%	+36.96%
31/10/2019 - 31/10/2020	+3.91%	-15.34%
31/10/2018 - 31/10/2019	+16.14%	+6.87%
31/10/2017 - 31/10/2018	-3.99%	-3.57%
31/10/2016 - 31/10/2017	+29.21%	+15.74%

%

Top 10 Holdings All Sectors Instrument % Sector % Sector 8.63% Commercial & Professional Services 13.71% Health Care Equipment & Services 2.75% Future Prudential 4.27% Media & Entertainment 13.33% Real Estate 1.46% Next Fifteen 3.93% Software & Services 11.79% Technology Hardware & Equipment 0.85% Tesco 3.40% Pharmaceuticals & Biotechnology 9.27% Consumer Durables & Apparel 0.84% 3.06% Clinigen **Diversified Financials** 6.54% Retailing 0.60% 2.79% Serco Insurance 6.43% Capital Goods 0.55% Kape Technologies 2.75% Consumer Services 6.08% Household & Personal Products 0.37% 2.75% CVS 3.49% Banks Materials 2.68% Liontrust Asset Management 0.36% Food & Staples Retailing 3.40% Transportation 0.06% Alliance 2.66%

Calculated using the 16:30 closing prices of stocks on a mid basis. Source: Slater Investments Ltd.

Contact Details

Slater Investments Limited	To deal in the Fund:	General Enquiries:
Nicholas House, 3 Laurence Pountney Hill	JTC Fund Services (UK) Ltd.	Lisa Letham
London, EC4R 0EU	+44 (0) 203 893 1001	+44 (0) 207 220 9365
www.slaterinvestments.com	Slater.dealing@jtcgroup.com	lisa@slaterinvestments.com

Risk Warning: Past performance is not necessarily a guide to the future. The value of investments and the income from them may go down as well as up. Investors may not receive back their original investment. The Fund has a concentrated portfolio which means greater exposure to a smaller number of securities than a more diversified portfolio. Charges are not made uniformly throughout the period of the investment. This Fund invests in smaller companies and carries a higher degree of risk than funds investing in larger companies. The shares of smaller companies may be less liquid and their performance more volatile over shorter time periods. The Fund can also invest in smaller companies listed on the Alternative Investment Market (AIM) which also carry the risks described above. The Fund may invest in derivatives and forward transactions for the reduction of risk or costs, or the generation of additional capital or income with an acceptably low level of risk which is unlikely to increase the risk profile of the Fund significantly. This

document is provided for information purposes only and should not be interpreted as investment advice. If you have any doubts as to the suitability of an investment, please consult your financial adviser.

The latest Key Investor Information Document and Prospectus are available free of charge from Slater Investments Ltd and on their website. You are required to read the Key Investor Information Document before making an investment. Telephone calls may be recorded. Slater Investments Ltd, which is authorised and regulated by the Financial Conduct Authority, is the manager of the Slater Growth Fund. Slater Investments Ltd address is Nicholas House, 3 Laurence Pountney Hill, London, EC4R OEU.

© All text and images. Slater Investments Ltd 2021.